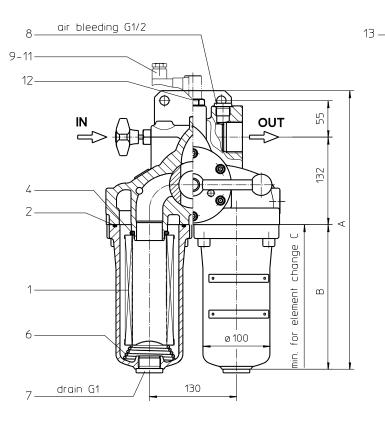
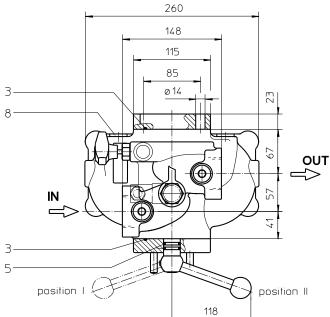
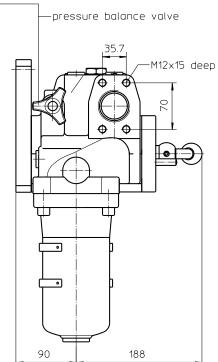
Series DSF 180-340 DN40 PN25







Dimensions:

type	DSF180	DSF 340 555		
A	420			
В	218	353		
С	250	390		
weight kg	40	44		
volume tank	2x 1,2 l	2x 2,0 l		

Information: Execution IN right / OUT left see sheet-no. 2148

Position I: Left filter-side in operation Position II: Right filter-side in operation



Dimensions: mm

Designs and performance values are subject to change.

Pressure Filter, change over Series DSF 180-340 **DN40 PN25**

Description:

Pressure filter change over series DSF 180-340 have a working pressure up to 25 bar. Pressure peaks can be absorbed with a sufficient safety margin.

A three-way-change-over valve which is integrated in the middle of the housing makes it possible to switch from the dirty filter-side to the clean filter-side without interruting operation. The filters can be installed as suction filter, pressure filter or return-line filter.

The filter element consists of star-shaped, pleated filter material, which is supported on the inside by a perforated core tube and is bonded to the end caps with a highquality adhesive. The flow direction is from outside to inside.

For cleaning the stainless steel mesh element (see special leaflets 21070-4 and 39448-4) or changing the filter element, remove the cover and take out the element. The mesh elements are not guaranteed to maintain 100% performance after cleaning.

For filtration finer than 40 µm, use the disposable elements made of microglass. Filter elements as fine as 5 µm(c) are available; finer filter elements are available upon request.

Eaton filter elements are known for a high intrinsic stability and an excellent filtration capability, a high dirtretaining capacity and a long service life.

Eaton filter can be used for petroleum-based fluids, HW emulsions, water glycols, most synthetic fluids and lubrication fluids. Consult factory for specific fluid applications.

Ship classifications available upon request.

Type index:

Complete filter: (ordering example)

DSF.	180.	10VG.	16.	Ε.	Ρ.		FS.	7.	AE	
1	2	3	4	5	6	7	8	a	10 11 13	

1 series:

- DSF = duplex filter
- 2 nominal size: 180, 340
- 3 filter-material:
- 80G, 40G, 25G stainless steel wire mesh 25VG, 16VG, 10VG, 6VG, 3VG microglass 10P paper
- 4 filter element collapse rating:
 - 16 = Δp 16 bar
- 5 | filter element design:
- E = single end open S1 = with bypass valve Δp 3,5 bar
 - S2 = with bypass valve Δp 7,0 bar
- 6 sealing material:
 - P = Nitrile (NBR) V = Viton (FPM)
- 7 filter element specification:
 - = standard VA = stainless steel
- 8 process connection:
 - FS = SAE-flange connection 3000 PSI
 - G = thread connection according to DIN 3852, T2

9 process connection size:

- $= 1 \frac{1}{2}$ 7
- 10 filter housing specification:
 - = standard
- 11 internal valve:
- = without
- 12 clogging indicator or clogging sensor:
 - = without
 - AOR = visual, see sheet-no.1606
 - AOC = visual, see sheet-no.1606
 - AE = visual-electric, see sheet-no.1615
 - VS5 = electronic, see sheet-no.1619

To add an indicator/sensor to your filter, use the corresponding indicator data sheet to find the indicator details and add them to the filter assembly model code.

Filter element: (ordering example)

01E. 175. 10VG. 16. E. P. -

2 3 4 5 6 7

1 series:

- 01E. = filter element according to company standard
- 2 nominal size: 175, 330
- 3 7 see type index complete filter

Accessories:

- SAE-counter flanges, see sheet-no. 1652

Technical data:

design temperature: operating temperature: operating medium: max. operating pressure: test pressure: process connection:

housing material: sealing material: installation position: -10°C to +100°C -10°C to +80°C mineral oil, other media on request 25 bar 50 bar SAE-flange connection 3000 PSI or thread connection DIN3852, T2 EN-GJS-400-18-LT Nitrile (NBR) or Viton (FPM), other materials on request vertical

Classified under the Pressure Equipment Directive 2014/68/EU for mineral oil (fluid group 2), Article 4, Para. 3. Classified under ATEX Directive 2014/34/EU according to specific application (see questionnaire sheet-no. 34279-4).

Pressure drop flow curves:

Filter calculation/sizing

The pressure drop of the assembly at a given flow rate Q is the sum of the housing Δp and the element Δp and is calculated as follows:

 Δp assembly = Δp housing + Δp element Δp housing = (see $\Delta p = f(Q)$ - characteristics)

$$\Delta p \text{ Element (mbar)} = Q \left(\frac{l}{min}\right) x \frac{MSK}{10} \left(\frac{mbar}{l/min}\right) x v \left(\frac{mm^2}{s}\right) x \frac{p}{0.876} \left(\frac{kg}{dm^3}\right)$$

For ease of calculation our Filter Selection tool is available online at www.eaton.com/hydraulic-filter-evaluation

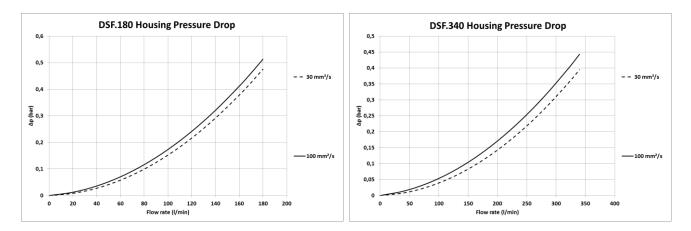
Material gradient coefficients (MSK) for filter elements

The material gradient coefficients in mbar/(l/min) apply to mineral oil (HLP) with a density of 0,876 kg/dm³ and a kinematic viscosity of 30 mm²/s (139 SUS). The pressure drop changes proportionally to the change in kinematic viscosity and density.

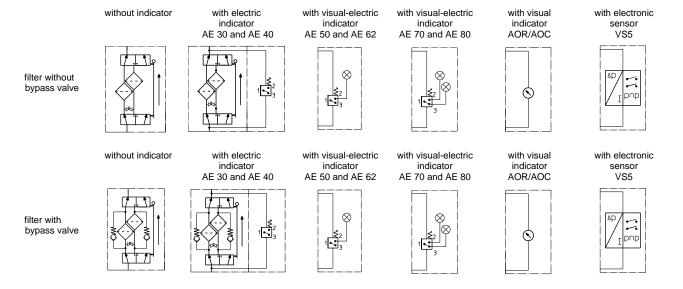
DSF	VG						Р		
	3VG	6VG	10VG	16VG	25VG	25G	40G	80G	10P
180	1,724	1,197	0,766	0,667	0,456	0,0607	0,0567	0,0388	0,36
340	0,956	0,664	0,425	0,370	0,253	0,0344	0,0321	0,0220	0,20

<u>∆p = f(Q) – characteristics according to ISO 3968</u>

The pressure drop characteristics apply to mineral oil (HLP) with a density of 0,876 kg/dm³. The pressure drop changes proportionally to the density.



Symbols:



Spare parts:

item	qty.	designation	dime	ension	article-no.		
			DSF 180	DSF 340			
1	2	filter element	01E.175	01E.330			
2	2	O-ring	98	5 x 4	301914 (NBR)	304765 (FPM)	
3	2	O-ring	75	x 3	302215 (NBR)	304729 (FPM)	
4	2	O-ring	44	x 6	302222 (NBR)	304384 (FPM)	
5	2	O-ring	18	x 3	304359 (NBR)	304399 (FPM)	
6	2	Feder	Da	= 52	304989		
7	2	screw plug	(G1	305303		
8	4	screw plug	(G 1/2	304678		
9	1	clogging indicator, visual	AOR	or AOC	see sheet-no 1606		
10	1	clogging indicator, visual-electric	/	λE	see sheet-no 1615		
11	1	clogging sensor, electronic	V	S5	see sheet-no 1619		
12	1	screw plug	209	913-4	309817		
13	1	pressure balance valve	D	N10	305000		

item 12 execution only without clogging indicator or clogging sensor

Test methods:

Filter elements are tested according to the following ISO standards:

- ISO 2941 Verification of collapse/burst resistance
- ISO 2942 Verification of fabrication integrity
- ISO 2943 Verification of material compatibility with fluids
- ISO 3723 Method for end load test
- ISO 3724 Verification of flow fatigue characteristics
- ISO 3968 Evaluation of pressure drop versus flow characteristics
- ISO 16889 Multi-pass method for evaluating filtration performance

North America

44 Apple Street Tinton Falls, NJ 07724 Toll Free: 800 656-3344 (North America only) Tel: +1 732 212-4700

Europe/Africa/Middle East

Auf der Heide 2 53947 Nettersheim, Germany Tel: +49 2486 809-0

Friedensstraße 41 68804 Altlußheim, Germany Tel: +49 6205 2094-0

An den Nahewiesen 24 55450 Langenlonsheim, Germany Tel: +49 6704 204-0

Greater China

No. 7, Lane 280, Linhong Road Changning District, 200335 Shanghai, P.R. China Tel: +86 21 5200-0099

Asia-Pacific

100G Pasir Panjang Road #07-08 Interlocal Centre Singapore 118523 Tel: +65 6825-1668

For more information, please email us at *filtration*@eaton.com or visit www.eaton.com/filtration

© 2021 Eaton. All rights reserved. All trademarks and registered trademarks are the property of their respective owners. All information and recommendations appearing in this brochure concerning the use of products described herein are based on tests believed to be reliable. However, it is the user's responsibility to determine the suitability for his own use of such products. Since the actual use by others is beyond our control, no guarantee, expressed or implied, is made by Eaton as to the effects of such use or the results to be obtained. Eaton assumes no liability arising out of the use by others of such products. Nor is the information herein to be construed as absolutely complete, since additional information may be necessary or desirable when particular or exceptional conditions or circumstances exist or because of applicable laws or government regulations.

