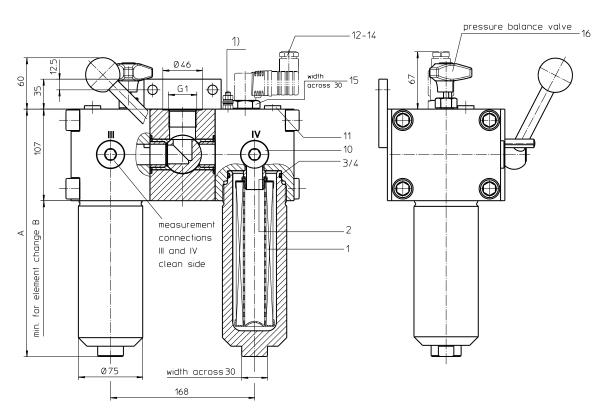
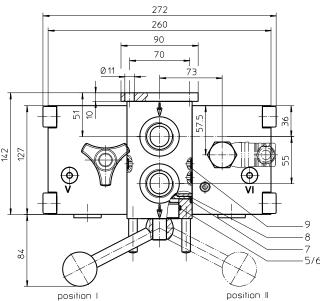
Series EHD 61-151 DN25 PN315





1) Connection for the potential equalization, only for application in the explosive area.

Connections V and VI to be used for pressure relief and air bleeding respective filter side.

Dimensions:

type	EHD 61	EHD 91	EHD 151
connection	G 1		
Α	224	289	399
В	210	340	450
weight kg	31	34	38
volume tank	2x 0,25 l	2x 0,4 l	2x 0,6 l

Position I: left filter side in operation Position II: right filter side in operation

Dimensions: mm

Designs and performance values are subject to change.



Pressure Filter, change over Series EHD 61-151 DN25 PN315

Description:

Stainless steel-pressure filters change over series EHD 61-151 are suitable for operating pressure up to 315 bar. The pressure peaks are absorbed by a sufficient margin of safety.

Duplex filters can be serviced without interruption of operation. The upper part has a three-way-change-over valve which allows to change-over the flow from the dirty filter-side to the clean filter-side without interrupting the operation. The change-over procedure does not lead to a cross sectional contraction. Prior to the change-over procedure a built-in pressure balance valve equalizes the housing pressure. After change-over the pressure balance valve is to be closed again. The closed filter-side has to be air-bled by vent V respectively by vent VI. Then change filter element. After screw in the filter bowl the pressure balance has to be opened shortly and the just serviced filter-side has to be air-bled. Filter elements are available down to a filter fineness of 5 $\mu m_{(C)}$.

Eaton filter elements are known for high intrinsic stability and an excellent filtration capability, a high dirt-retaining capacity and a long service life.

Eaton filter elements are available with a pressure difference resistance up to Δp 160 bar and a rupture strength up to Δp 250 bar.

The internal valves are integrated into the centering pivot for the filter element.

After reaching the opening pressure the by-pass valve causes that an unfiltered partial flow passes the filter. The reversing valve provides another level of protection for the filter element. The reverse flow will not be filtered.

Eaton filter are suitable for all petroleum based fluids, HW-emulsions, most synthetic hydraulic fluids and lubrication oils.

Type index:

Complete filter: (ordering example)

EHD. 91. 10VG. HR. E. P. VA. G. 5. VA. -. -. AE
1 | 2 | 3 | 4 | 5 | 6 | 7 | 8 | 9 | 10 | 11 | 12 | 13

1 series:

EHD = Stainless steel-pressure filter change over

2 **nominal size**: 61, 91, 151

3 | filter material:

80G, 40G, 25G stainless stee wire mesh 25VG, 16VG, 10VG, 6VG, 3VG microglass

4 filter element collapse rating:

 $30 = \Delta p 30 bar$

HR = Δp 160 bar (rupture strength Δp 250 bar)

5 filter element design:

E = single-end open

6 sealing material:

P = Nitrile (NBR) V = Viton (FPM)

7 | filter element specification:

- = standard VA = stainless steel

8 process connection:

G = thread connection according to ISO 228

9 process connection size:

5 = G1

10 | filter housing specification:

VA = stainless steel

11 | specification pressure vessel:

= standard (PED 2014/68/EU)

IS20 = ASME VIII Div.1 with ASME equivalent material,

see sheet-no. 55217 (max. operating pressure 250 bar)

12 internal valve:

- = without

 $\begin{array}{lll} \text{S1} & = & \text{with bypass valve } \Delta \text{p } 3,5 \text{ bar} \\ \text{S2} & = & \text{with bypass valve } \Delta \text{p } 7,0 \text{ bar} \\ \text{R} & = & \text{reversing valve, Q} \leq 70,06 \text{ l/min} \\ \end{array}$

13 clogging indicator or clogging sensor:

= without

AOR = visual, see sheet-no. 1606 AOC = visual, see sheet-no. 1606 AE = visual-electric, see sheet-no. 1615 VS5 = electronic, see sheet-no. 1619

To add an indicator/sensor to your filter, use the corresponding indicator data sheet to find the indicator details and add them to the filter assembly model code.

Filter element: (ordering example)

 01E.
 90.
 10VG.
 HR.
 E.
 P.
 VA

 1
 2
 3
 4
 5
 6
 7

 1
 series:

 01E
 = filter element according to company standard

3 - 7 see type index-complete filter

2 **nominal size**: 60, 90, 150

Accessories:

- gauge port- and bleeder connections, see sheet-no. 1650

Technical data:

operating temperature: -10°C to +100°C

operating medium: mineral oil, other media on request

max. operating pressure:

test pressure:

450 bar
max. operating pressure at IS20:

test pressure at IS20:

325 bar

process connection: thread connection according to ISO 228

housing material: EN10088-1.4571 (320 S 18, 320 S 31 according to B.S.) sealing material: Nitrile (NBR) or Viton (FPM), other materials on request

Classified under the Pressure Equipment Directive 2014/68/EU for mineral oil (fluid group 2), Article 4, Para. 3. Classified under ATEX Directive 2014/34/EU according to specific application (see questionnaire sheet-no. 34279-4).

Pressure drop flow curves:

Filter calculation/sizing

The pressure drop of the assembly at a given flow rate Q is the sum of the housing Δp and the element Δp and is calculated as follows:

 Δp assembly = Δp housing + Δp element Δp housing = (see Δp = f (Q) - characteristics)

$$\Delta p_{\text{ element (mbar)}} = Q_{\text{}}\left(\frac{l}{min}\right) x_{\text{}} \frac{MSK}{10}\left(\frac{mbar}{l/min}\right) x_{\text{}} v_{\text{}}\left(\frac{mm^2}{s}\right) x_{\text{}} \frac{p}{0,876}_{\text{}} \left(\frac{kg}{dm^3}\right)$$

For ease of calculation our Filter Selection tool is available online at www.eaton.com/hydraulic-filter-evaluation

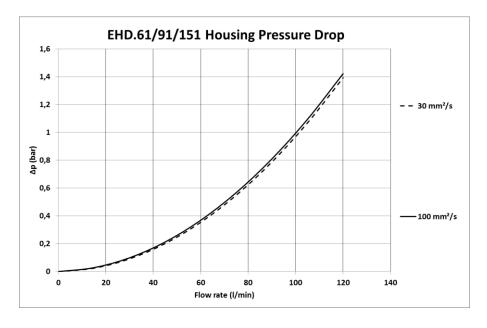
Material gradient coefficients (MSK) for filter elements

The material gradient coefficients in mbar/(l/min) apply to mineral oil (HLP) with a density of 0,876 kg/dm³ and a kinematic viscosity of 30 mm²/s (139 SUS). The pressure drop changes proportionally to the change in kinematic viscosity and density.

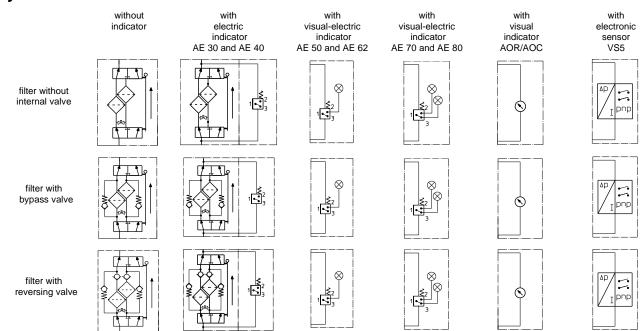
EHD	VG				G			
	3VG	6VG	10VG	16VG	25VG	25G	40G	80G
61	5,438	3,775	2,417	2,104	1,438	0,2205	0,1635	0,1526
91	3,271	2,271	1,454	1,266	0,865	0,1333	0,0988	0,0922
151	1,952	1,355	0,867	0,755	0,516	0,0796	0,0590	0,0551

$\Delta p = f(Q)$ – characteristics according to ISO 3968

The pressure drop characteristics apply to mineral oil (HLP) with a density of 0,876 kg/dm³. The pressure drop changes proportionally to the density.



Symbols:



Spare parts:

item	qty.	designation		dimension		artikle	e-no
1.0111	4.7.	doognation	EHD 61	EHD 91	EHD 151	artina	0 110.
1	2	filter element	01E.60	01E.90	01E.150		
2	2	O-ring	22 x 3,5			304341 (NBR)	304392 (FPM)
3	2	O-ring	56 x 3			305072 (NBR)	305322 (FPM)
4	2	support ring	63 x 2,6 x 1		312309		
5	3	O-ring	45 x 3		304991 (NBR)	304997 (FPM)	
6	2	support ring	49,7 x 2,4 x 1		317709		
7	4	O-ring	38 x 3		304340 (NBR)	317013 (FPM)	
8	4	O-ring	28 x 3		316778 (NBR)	318366 (FPM)	
9	4	O-ring	8 x 2		310004 (NBR)	316530 (FPM)	
10	2	screw plug	G ¾		313815		
11	2	screw plug	G 1/4		306968		
12	1	clogging indicator, visual	AOR or AOC		see sheet-no. 1606		
13	1	clogging indicator, visual-electric	AE		see sheet-no. 1615		
14	1	clogging sensor, electronic	VS5		see sheet-no. 1619		
15	1	screw plug	20913-4		314442		
16	1	pressure balance valve	DN10		310316		

item 15 execution only without clogging indicator or clogging sensor

Test methods: Filter elements are tested according to the following ISO standards:

ISO 2941	Verification of collapse/burst resistance
ISO 2942	Verification of fabrication integrity
ISO 2943	Verification of material compatibility with fluids
ISO 3723	Method for end load test
ISO 3724	Verification of flow fatigue characteristics
ISO 3968	Evaluation of pressure drop versus flow character

North America

ISO 16889

44 Apple Street Tinton Falls, NJ 07724 Toll Free: 800 656-3344 (North America only) Tel: +1 732 212-4700

Europe/Africa/Middle East

Auf der Heide 2 53947 Nettersheim, Germany Tel: +49 2486 809-0

Friedensstraße 41 68804 Altlußheim, Germany Tel: +49 6205 2094-0

An den Nahewiesen 24 55450 Langenlonsheim, Germany Tel: +49 6704 204-0

Greater China No. 7, Lane 280,

Multi-pass method for evaluating filtration performance

Linhong Road Changning District, 200335 Shanghai, P.R. China Tel: +86 21 5200-0099

Asia-Pacific

100G Pasir Panjang Road #07-08 Interlocal Centre Singapore 118523 Tel: +65 6825-1668

For more information, please email us at filtration@eaton.com or visit www.eaton.com/filtration

© 2021 Eaton. All rights reserved. All trademarks and registered trademarks are the property of their respective owners. All information and recommendations appearing in this brochure concerning the use of products described herein are based on tests believed to be reliable. However, it is the user's responsibility to determine the suitability for his own use of such products. Since the actual use by others is beyond our control, no guarantee, expressed or implied, is made by Eaton as to the effects of such use or the results to be obtained. Eaton assumes no liability arising out of the use by others of such products. Nor is the information herein to be construed as absolutely complete, since additional information may be necessary or desirable when particular or exceptional conditions or circumstances exist or because of applicable laws or government regulations.

