# Series TSW 426

mounting surface

(1)

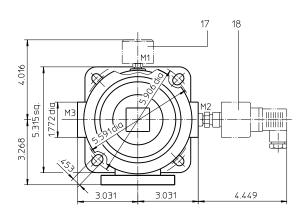
surface quality

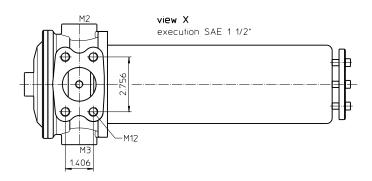
12 <u>µin</u>

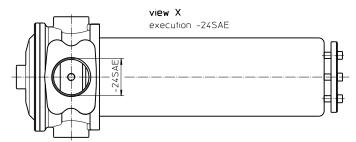
flatness tolerance

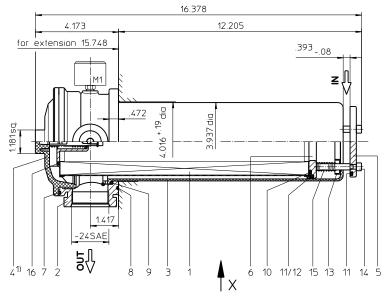
.01"

 The bypass valve is integrated in the screw plug. For the filter without a by-pass valve the opening function is raised up to p > 14.5 PSI.









Weight approx.: 10 lbs.

Dimensions: inches

Designs and performance values are subject to change!



## Suction Filter Series TSW 426

## **Description:**

The TSW-filter is mounted horizontally below the oil level on the tank and connected to the suction line.

The filter element consists of a star-shaped folded bellows, which is flowed through from the inside to the outside.

For cleaning the mesh element or changing the microglass element, remove the cover and take out the element. The mesh elements are not guaranteed to maintain 100% performance after cleaning

Filters finer than 40  $\mu m$  use the disposable elements made of paper or microglass. Filter elements as fine as 5  $\mu m(c)$  are available; finer filter elements on request.

Eaton filter elements are known as stable elements which have excellent filtration capabilities and a high dirt retaining capacity, therefore having a long service life. Due to its practical design, the return-line filter is easy to service.

Eaton filter can be used for petroleum-based fluids, HW emulsions, water glycols, most synthetic fluids and lubrication fluids. Consult factory for specific fluid applications.

Due to its practical design, the return-line filter is easy to service. When releasing the filter cover a plate-shaped valve closes the suction-inlet of the filter bowl and prevents the return flow of dirt oil into the reservoir. For cleaning, the filter bowl together with the filter element can be taken out of the filter head.

## Type index:

Complete filter: (ordering example)

1 series:

TSW = suction filter for horizontal tank-mounting

2 nominal size: 426

3 filter material:

80G, 40G, 25G stainless steel wire mesh 25VG, 16VG, 10VG, 6VG, 3VG microglass 10P paper

4 | filter element collapse rating:

= not specified

5 | filter element design:

B = both sides open

6 sealing material:

P = Nitrile (NBR) V = Viton (FPM)

7 | filter element specification:

= standardVA = stainless steel

VA = Stairliess stee

8 process connection:

UG = thread connection

FS = SAE-flange connection 3000 PSI

9 process connection size:

 $7 = -24 \text{ SAE or } 1\frac{1}{2}\text{" SAE}$ 

10 filter housing specification:

- = standard

11 internal valve:

= without

S = with by-pass valve  $\Delta p$  4.1 PSI

12 clogging indicator at M1:

- = without

O1 = visual, see sheet-no. 1616

E4.-0,25 = pressure switch, see sheet-no. 1616

13 clogging indicator at M2:

possible indicators see position 12 of the type index

14 clogging indicator at M3:

possible indicators see position 12 of the type index

To add an indicator to your filter, use the corresponding indicator data sheet to find the indicator details and add them to the filter assembly model code.

Filter element: (ordering example)

**01TS. 425. 10VG. -. B. -. -**

1 series:

01TS. = suction filter element according to company standard

2 nominal size: 425

3 - 5, 7 see type index-complete filter

6 sealing material:

= without

#### **Technical data:**

operating temperature: +14°F to +212°F

operating medium mineral oil, other media on request

process connection: thread connection or SAE-flange connection 3000 PSI

housing material standard:

AL-casting, filter cover / filter bowl glass fiber reinforced polyamide

sealing material: Nitrile (NBR) or Viton (FPM), other materials on request

installation position: vertical volume tank: vertical .70 Gal.

Classified under the Pressure Equipment Directive 2014/68/EU for mineral oil (fluid group 2), Article 4, Para. 3. Classified under ATEX Directive 2014/34/EU according to specific application (see questionnaire sheet-no. 34279-4).

## Pressure drop flow curves:

#### Filter calculation/sizing

The pressure drop of the assembly at a given flow rate Q is the sum of the housing  $\Delta p$  and the element  $\Delta p$  and is calculated as follows:

 $\Delta p$  assembly =  $\Delta p$  housing +  $\Delta p$  element  $\Delta p$  housing = (see  $\Delta p$  = f (Q) - characteristics)

$$\Delta p \text{ element (PSI)} = Q (GPM) x \frac{MSK}{1000} \left(\frac{PSI}{GPM}\right) x v(SUS) x \frac{\rho}{0.876} \left(\frac{kg}{dm^3}\right)$$

For ease of calculation our Filter Selection tool is available online at <a href="https://www.eaton.com/hydraulic-filter-evaluation">www.eaton.com/hydraulic-filter-evaluation</a>

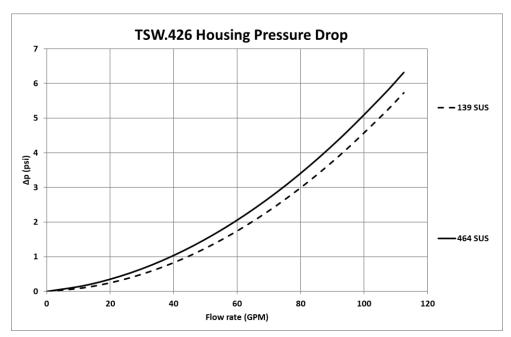
#### Material gradient coefficients (MSK) for filter elements

The material gradient coefficients in psi/gpm apply to mineral oil (HLP) with a density of 0.876 kg/dm³ and a kinematic viscosity of 139 SUS (30 mm²/s). The pressure drop changes proportionally to the change in kinematic viscosity and density.

TSW	VG					G			Р
	3VG	6VG	10VG	16VG	25VG	25G	40G	80G	10P
426	0.887	0.616	0.394	0.343	0.235	0.0226	0.0211	0.0144	0.188

#### $\Delta p = f(Q)$ – characteristics according to ISO 3968

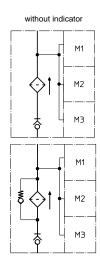
The pressure drop characteristics apply to mineral oil (HLP) with a density of 0.876 kg/dm³. The pressure drop changes proportionally to the density.



### Symbols:

filter without internal valve

filter with bypass valve









electric E4.-0,25





## Spare parts:

item	qty.	designation	dimensions	article-no.		
1	1	filter element	01TS.425			
2	1	filter head	NG 426			
3	1	filter bowl	NG 426			
4	1	filter cover without / with bypass valve	M120 x 3			
5	1	valve disc		311892		
6	1	valve bushing		307548		
7	1	O-ring	128 x 3	304602 (NBR)	308140 (FPM)	
8	1	O-ring	115 x 3	303963 (NBR)	307762 (FPM)	
9	1	O-ring	98 x 4	301914 (NBR)	304765 (FPM)	
10	1	O-ring	70 x 4	306253 (NBR)	310280 (FPM)	
11	2	O-ring	76 x 4	305599 (NBR)	310291 (FPM)	
12	1	sliding ring		307547		
13	1	pressure ring		307549		
14	1	cylinder head screw	M6 x 60	307534		
15	1	pressure spring	1,6 x 10 x 53 x 12.5	311847		
16	1	O-ring	50 x 3	307398 (NBR)	314682 (FPM)	
17	1	clogging indicator, visual	O1	301722		
18	1	pressure switch, electric	E40,25	301725		

## **Test methods:** Filter elements are tested according to the following ISO standards:

ISO 2941 Verification of collapse/burst resistance ISO 2942 Verification of fabrication integrity

ISO 2943 Verification of material compatibility with fluids

ISO 3723 Method for end load test

ISO 3724 Verification of flow fatigue characteristics

ISO 3968 Evaluation of pressure drop versus flow characteristics ISO 16889 Multi-pass method for evaluating filtration performance

North America 44 Apple Street

44 Apple Street Tinton Falls, NJ 07724 Toll Free: 800 656-3344 (North America only) Tel: +1 732 212-4700

Europe/Africa/Middle East Auf der Heide 2

Auf der Heide 2 53947 Nettersheim, Germany Tel: +49 2486 809-0

Friedensstraße 41 68804 Altlußheim, Germany Tel: +49 6205 2094-0

An den Nahewiesen 24 55450 Langenlonsheim, Germany Tel: +49 6704 204-0 Greater China

No. 7, Lane 280, Linhong Road Changning District, 200335 Shanghai, P.R. China Tel: +86 21 5200-0099

Asia-Pacific

#07-08 Interlocal Centre Singapore 118523 Tel: +65 6825-1668 For more information, please email us at *filtration* @eaton.com or visit www.eaton.com/filtration

© 2021 Eaton. All rights reserved. All trademarks and registered trademarks are the property of their respective owners. All information and recommendations appearing in this brochure concerning the use of products described herein are based on tests believed to be reliable. However, it is the user's responsibility to determine the suitability for his own use of such products. Since the actual use by others is beyond our control, no guarantee, expressed or implied, is made by Eaton as to the effects of such use or the results to be obtained. Eaton assumes no liability arising out of the use by others of such products. Nor is the information herein to be construed as absolutely complete, since additional information may be necessary or desirable when particular or exceptional conditions or circumstances exist or because of applicable laws or government regulations.

